

BLONDEGO

Balayage (Atra Clay Lightener Lightener

SALON EXCLUSIVE



BLOND**JGO** OPENS NEW FRONTIERS IN THE WORLD OF BLEACHING

Give free rein to your imagination and discover the endless shades of the

PERFECT BLONDE

Protection Brightness

Alter Ego Italy presents BALAYAGE CLAY LIGHTENER & ULTRA 9 LIGHTENER

The new bleaching products of the Blondego range that allow to obtain **customised results** and meet **any lightening need**, whilst ensuring **maximum comfort** and **respect** for the hair structure.





THE EXCLUSIVE 2-IN-1 SYSTEM

THAT COMBINES THE BLEACHING POWER OF LIGHTENING POWDERS WITH CONDITIONING PROPERTIES.

formulated with a mix of sugars and amino acids, it is a **high performance conditioner**

it maintains the **right level of hydration** thanks to its

- ability to favour the adhesion of water molecules to the hair
- it helps **protect** against aggressive chemicals
 - **it dœs not interfere** with the performance of the bleaching powder



High bleaching performance Hair is protected during and after the bleaching treatment Brightness and softness



BALAYAGE CLAY LIGHTENER

ZERO-DUST PINK BLEACHING POWDER, IDEAL FOR **FREEHAND LIGHTENING TECHNIQUES UP TO 7 LEVELS.**

Enriched with **Clay and Pro Light System** Versatile formula, easy to mix **Elastic texture** Maximum **precision** and **adhesion** during the application to the hair Maximum **respect of the hair structure**



ALTERIGO

BLONDEGO

alayage Clay L

MIX RATIO 1:2 with Coactivator Cream 10/20/30/40 vol.





KAOLIN-WHITE CLAY

The absorbent properties of the clay give an elastic consistency to the bleaching powder that perfectly adheres to the separate hair strands for creative lightnings, soft and bright hair.





ULTRA9LIGHTENER

ZERO-DUST GREY BLEACHING POWDER FOR **INTENSE AND PRECISE** LIGHTENING TECHNIQUES **UP TO 9 LEVELS.**

Creamy texture obtained in a mixture with Coactivator Cream Ensures **high neutralisation** of unwanted reflections Enriched with **Pro-Light System** Maximum **respect of the hair structure Medium** lightenings **up to 5 levels in 30 minutes High-performance** lightenings **up to 9 levels in 60 minutes**





10/20/30 vol.





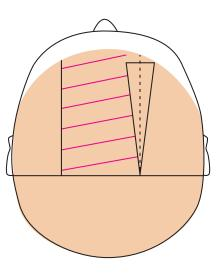




LIGHTENING TECHNIQUE

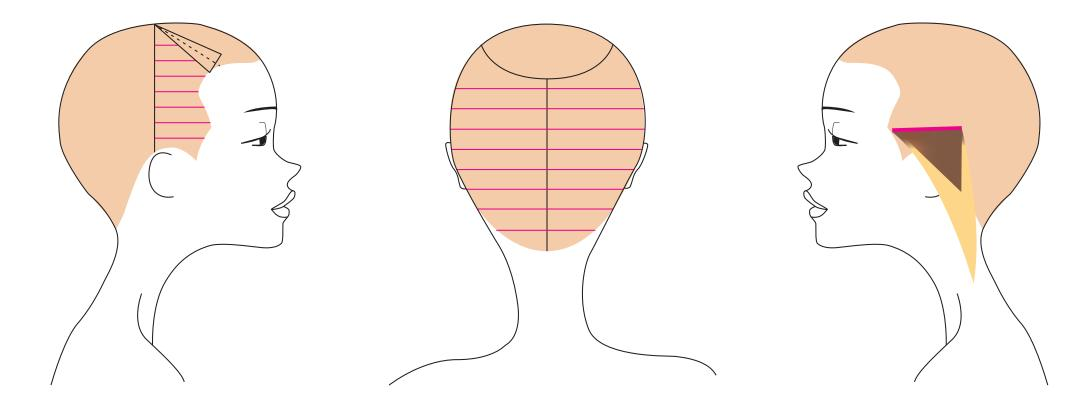
alayage





Step 1

Create a separation from ear to ear. On the side parting, create a triangle with the vertex on the previously made separation and a base measuring 2cm about 1cm from the front perimeter. On the opposite side, create a parallel line at about ³/₄ of the brow ridge.





Isolate the formed side sections.

Step3

In the occipital area, create a semicircle with a 2cm radius. Starting from the created section, define a vertical separation at the centre.

Norking Nethod

PINK SEPARATIONS:

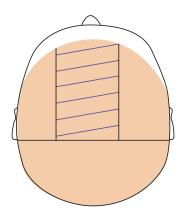
use the double bristle brush to apply Balayage Clay Lightener with the V-shaped Balayage technique. Work on the area at the back and the side areas on horizontal sections and work on diagonal sections at the front.



LIGHTENING TECHNIQUE

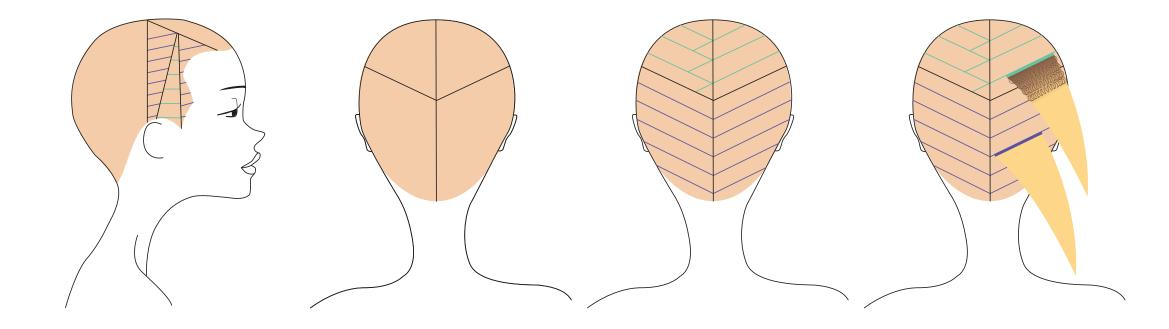






Step 1

Create a separation from ear to ear. Starting from the created separation, form a rectangular separation with the parting and the end of the brow ridge as the reference points.



Step 2

Create a triangle inside both of the formed side sections, as shown in the tion that divides the area in half. drawing.

Step 3

At the back, create a vertical separa-Create a triangular separation that divides the occipital area from the back of the neck.

Step 4

On the back of the neck, create rear diagonals with a 45° inclination, as shown in the drawing. On the occipital Ultra 9 Lightener with a full technique area create diagonals fitted into each other as shown in the drawing.

Norking Nethod

LILAC SEPARATIONS: use the double bristle brush to apply on the base, length and ends. Work on the area at the back and front with diagonal sections, and horizontal sections on the sides.

GREEN SEPARATIONS:

gather the first 2 cm at the base. On the remaining length apply Ultra 9 Lightener with the full technique. Work on the area at the back with diagonal sections fitted into each other, and horizontal sections on the sides.

LAUNCH KIT

Expand your range of services with the new Blondego bleaching products and the new Blonde Maintain Shampoo treatment.

The Kit Contains

Balayage Clay Lightener 450gr/ Ultra 9 Lightener 500gr/ Double bristle brush/ Measuring cup

AEI 9482

BLONDEGO

ALTERJGO

Balayage Clay Lightener

Polvere decolorante rosa compatta per tercinche di schiarttura a mano libera Zero dust pink bleaching powder for freehand lightening techniques Poudre decolorante compacte rose pour les techniques éclaircissantes à main levée Polvo decolorante compacto de color rosa para técnicas de aclaración a mano libre

450 gr ⊖ 15.9 o;

Ultra9Lightener

Polvere decolorante griaja compatita ad alta performance scniarente Zero dust arey bleaching powder for high-lightening performance Poure décolorante compacte grise pour éclaircissante haute performance Polvo decolorante compacto de color gris de alto rendimiento de galaración

500 gr 🖯 17.6 oz

SALON EXCLUSIVE

ALTERJGO

BLONDEGO

Blonde Maintain Shampoo

Shampoo mantenimento capelli biondi Color maintenance shampoo for bionde hair Shampooing entretien cheveux bionds Champú mantenimiento cabellos rubio

950ml @ 32.1 fl oz

SALON EXCLUSIVE

Blonde Maintain Shampoo 950 ml

No-yellowing brightening shampoo, ideal for maintaining blonde, bleached and lightened hair.

PLUS:

- frequent use shampoo

ideal for bleached, lightened, blond,

- white and grey colored hair
- gentle neutralization of unwanted yellow tones
- provides brightness and softness

AEI 9483